
Long-term Follow-up for Cystic Fibrosis: A Collaboration with the Cystic Fibrosis Foundation







Beth Vogel, MS, CGC NYS Newborn Screening Program Wadsworth Center

Outline

- Introduction
- Matching
- Long-term follow-up

- Long-term follow-up data already entered into the Cystic Fibrosis Foundation Patient Registry
 - Consented Registry
- Plan: request data from CF Foundation on patients born in NYS

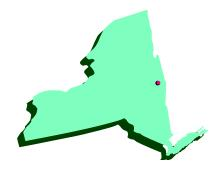


 What long-term follow-up questions are important from a public health standpoint?

- Question 1: Are there individuals with CF in NYS who had a false negative newborn screen and when were they diagnosed?
- Question 2: What percentage of children in NYS enter and remain in specialty care after receiving a CF diagnosis?
- Question 3: How many children with cystic fibrosis move into and out of NY?

- Data requested
 - State of birth
 - Patient's date of birth
 - Patient Registry ID
 - All fields in the CF diagnosis category
 - Data year
 - All encounter fields
 - Died in data year

- Data years
 - Patients born from first complete year of CF screening in NYS (2003) to 2010
 - Submit additional materials to receive data in the future



Question 1

• Are there individuals with CF in NYS who had a false negative newborn screen and when were they diagnosed?

Methodology - Matching

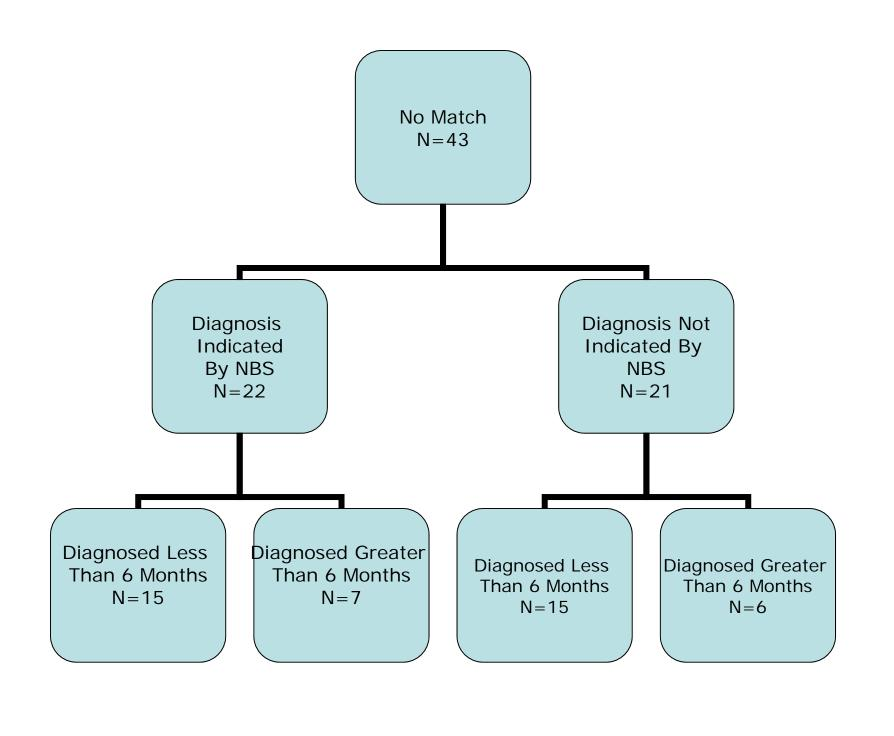
- Match NBS data to CFFPR data
- Goal: Identify false negatives and evaluate matching criteria
- Match criteria: date of sweat test, sweat chloride value, date of birth, gender and diagnosis

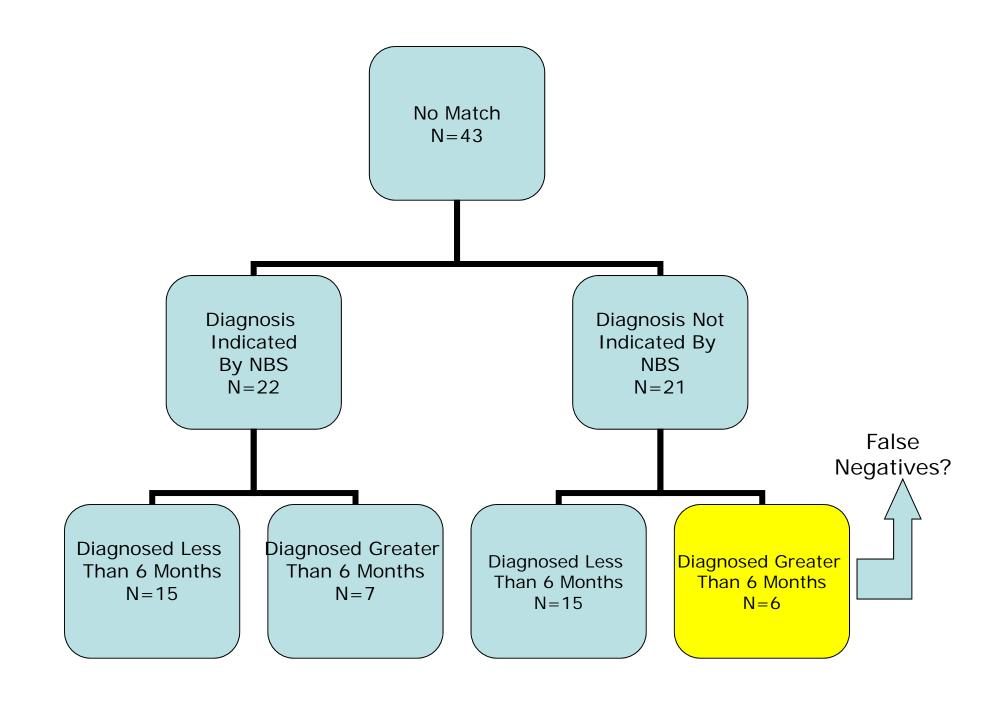
- Received data for 369 cases from 2003 to 2010
- Number of cases in NBS data: 351

- 68/369 Cases that did not match in NBS data and CFFPR data
- 81.6% match rate

- 25 of 68 cases had a likely match
 - Considered likely match if:
 - Matching DOB and gender
 - Different sweat test data or diagnosis
 - Average age of diagnosis 0.29 years (0.044-1.47)

- No match
 - 43 cases
 - Average age of diagnosis 0.85 years
 - Considered no match if:
 - No newborn in NBS record with a CF diagnosis and matching DOB and gender





- Diagnosis greater than 6 months and not indicated by newborn screening
 - N = 6
 - Most likely false negatives
 - Average age of diagnosis 3.24 years
 - One case previously known to NBS as false negative

Discussion -

- Further investigation into these 6 cases
 - Root cause analysis
 - Is there a reasonable corrective action?
 - o Consider: impact on false positive rate



Discussion

- No match: diagnosed <6 months or diagnosis indicated by NBS
 - \sim N=37
- Likely represent limitations of matching

Discussion: Limitations of Matching

- Data quality
 - Data entry errors
- Case closed as lost to follow-up
- NBS receiving diagnosis prior to genetic test results available
- Case closed based on sweat value only
- Case closed as expired without diagnosis
- Positive NBS in another state
- Not screened

Discussion

- Source of Bias
 - False negatives that have not been diagnosed yet or have not been entered into the CFFPR

Conclusions

- Unique identifier would help with analysis and interpretation
 - Sweat test not always good for matching because it is sometimes repeated after diagnosis form sent to NBS

Questions

 Question 2: What percentage of children in NYS enter and remain in specialty care after receiving a CF diagnosis

Methods - Long-term Follow-up

- Data from CFFPR: Year and number of encounters for each patient
- o Encounter after the diagnosis date?
- o Encounter in 2010?
- Year of life the last encounter occurred?

Results - Long-term Follow-up

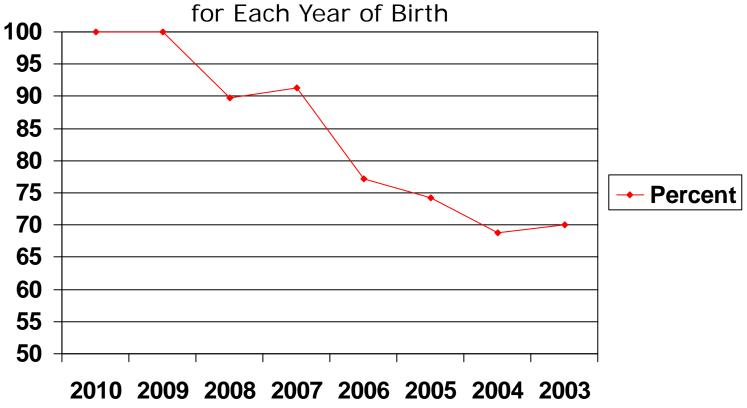
- Confirmed visit at CF Center after diagnosis
 - 357 out of 368 (97%)

Results - Long-term Follow-up

- 63 out of 366 (17%) did not have a visit in the CFFPR in 2010
 - possibly lost to follow-up, discharged from care or not updated in registry
 - Deceased patients were excluded (N=3)

Long-term Follow-up Results

Percent Patients with an Encounter in CFFPR in 2010

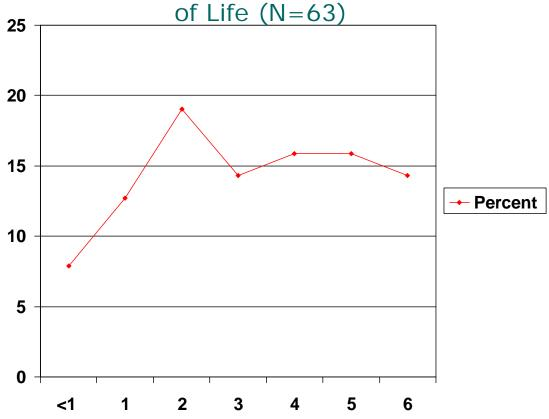


Long-term Follow-up - Results

Year of Life	Number of Patients with Their Last Encounter in the Year	Percent of Total (N=63)
<1	5	7.9
1	8	12.7
2	12	19.05
3	9	14.29
4	10	15.87
5	10	15.87
6	9	14.29

Long-term Follow-up - Results

Percent of Patients Whose Last Encounter in the CFFPR Occurred During Each Year



Discussion – Long-term Follow-up

- At least 90% of patients born in 2007 and later had a visit in the CFFPR in 2010
- More studies needed to determine why ~17% of patients did not have a visit in 2010

Question

 Question 3: How many children with cystic fibrosis move into and out of NY?

Results – Long-term Follow-up

- Patients that moved out of state
- 15 patients moved out of state
 - 15/369 4.1%
 - Oregon, Ohio, Texas, South Carolina, Florida, Michigan, Connecticut (3), Kentucky, New Jersey, New Hampshire, North Carolina, Utah, Vermont

Results – Long-term Follow-up

- Live in Another State
- o 15/369 4.1%
 - New Jersey (6), Colorado, North Carolina (3), Pennsylvania, Virginia, Connecticut, Maryland, Florida

Results – Long-term Follow-up

- 6 moved into NY from another state
 - All born in NY
 - Vermont (2), New Hampshire (2),
 Connecticut, Missouri
- 18 with an unknown state of residence for initial entry in CFFPR
 - All born in NY

Conclusions

- Data would not be available for approximately 8% of patients if it was not from the CFFPR
 - Could be as low as 4.6% if patients in border states are followed at NY Center



Acknowledgements

- Funding Support through HRSA 09-242
- Cystic Fibrosis Foundation

Thank you! Questions?







