

NEWBORN SCREENING (NBS) IN SLOVAKIA -**NEW APPROACH**

S. Dluholucky, M. Knapkova



NEWBORN SCREENING CENTRE SK (NSC) BANSKA BYSTRICA SK





2013 JOINT MEETING NBS>S and ISNS ATLANTA May 5 - 10 2013



WHERE ARE WE FROM ?



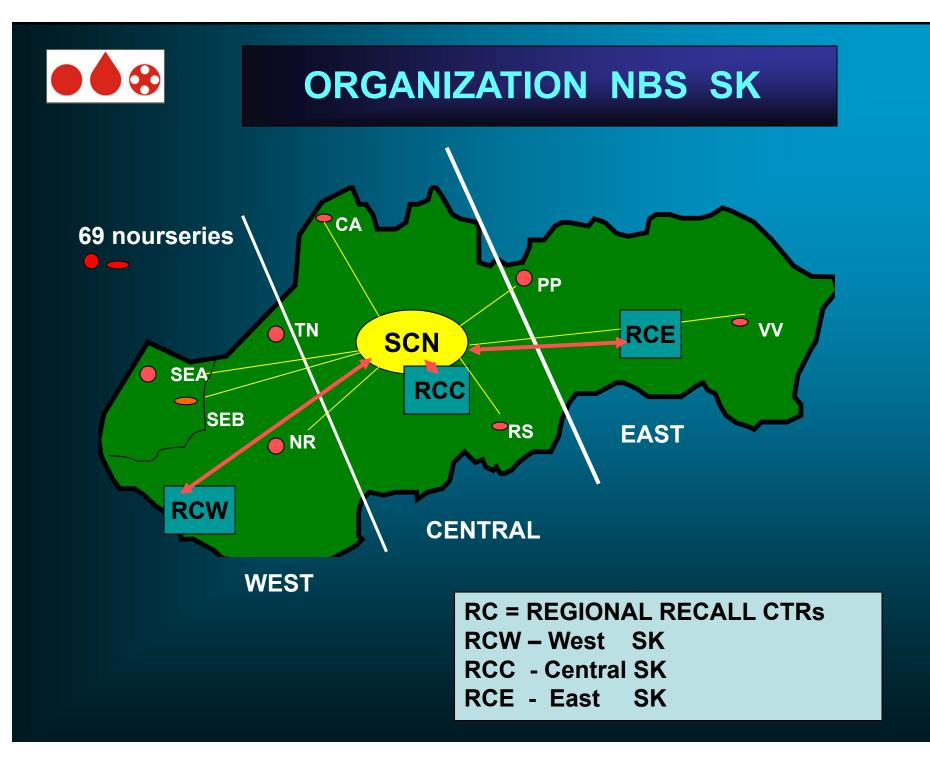
	NBS HISTORY	NBS HISTORY IN SK		
DIS.	START	TEST		
СН	1985 2001	T _{4 RIA} ≈ TSH _{RIA} TSH _{ILMA}		
PKU	1978 1995	GUTHRIE Phe _{Fluoromet.}		
CAH	2003	170HP _{ILMA}		
CF	2009	IRT _{ILMA} IRT – CI ⁻		

EXPANDED NBS SK – 1st. January 2013

SPECTRUM OF SCREENED DISORDERS NSC SK

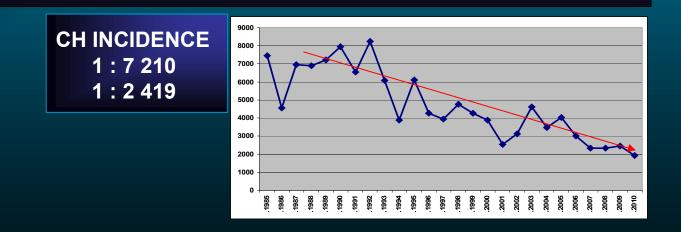
PKU CH, CAH, CF MSUD, GAI IVA, MCAD, LCHAD, VLCAD, CPTI, CPTI, CACT,

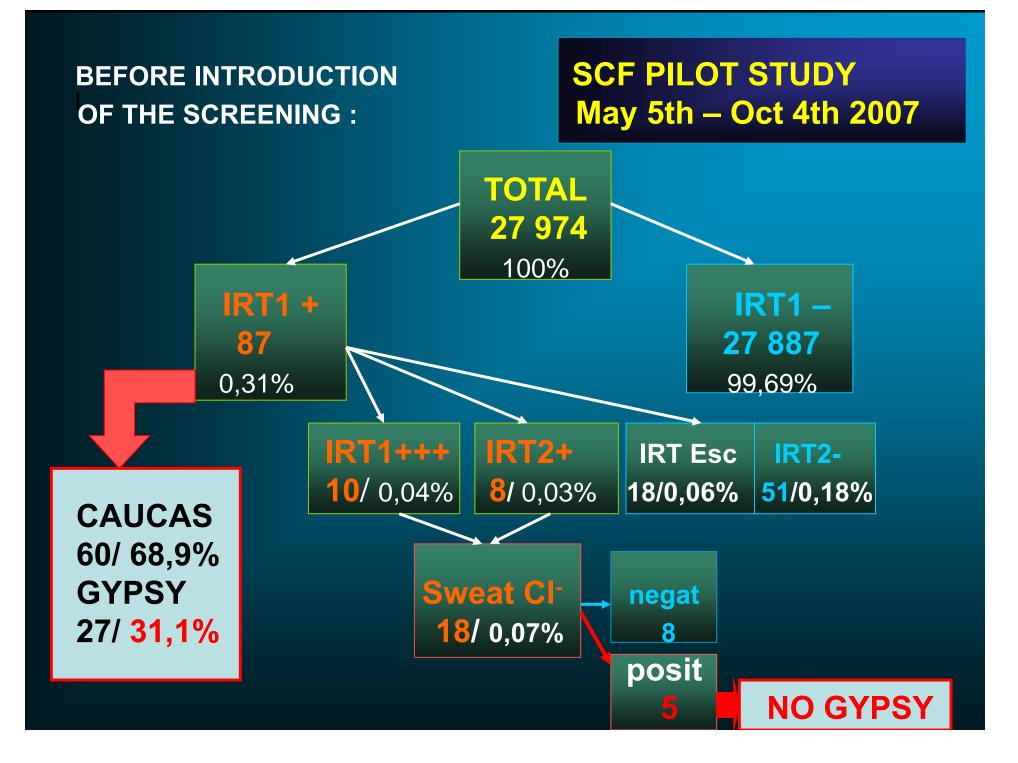




RESULTS OF NBS SK 1985 - 2012

DISORDE	R SINCE	No.SCREEN.	No.POSITIVE	SCR.PREVAL.
СН	1985	1,760 390	441	1 : 3 992
PKU	1995	983 109	166	1 : 5 922
САН	2003	498 125	54	1 : 9 225
CF	2009	219 784	32	1 : 6 868





There was the

real risk of false CF positivity in even 30% newborns of Gypsy origin,

In order

TO AVOID THE UNACCEPTABLE STRESS OF FAMILIES

and

INAPPROPRIATE MEDICAL & ECONOMIC BURDEN

WE REALISED THE STUDY COMPARED OF NBS IRT1_{DBS} IN NEWBORNS OF CAUCASIAN AND GYPSY ETHNIC ORIGIN

LABELING OF ETHNICITY WAS APPROVED BY ETHICAL COMMITTEE OF THE HEALTH GOV.& NBSC SLOVAKIA INDIVIDUAL DATA WERE ASSIGNED AS CONFIDENTAL



GYPSY PHENOTYPIC ETHNICITY WAS ASSIGNED AS "R" ON THE DBS SAMPLE CARD IN THE NURSERY

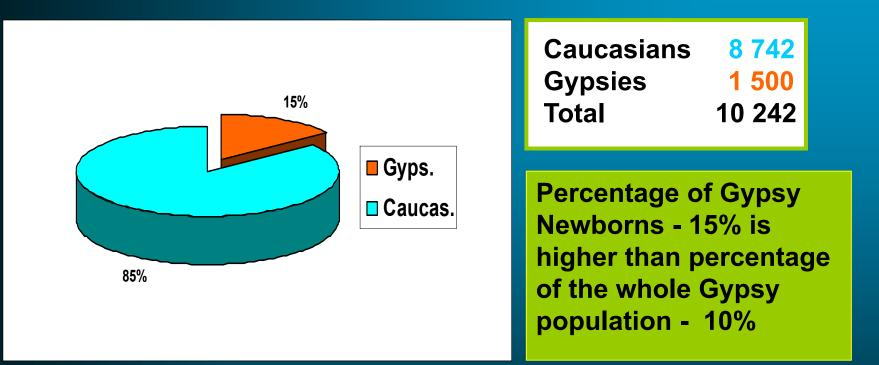




PROSPECTIVE COMPARATIVE STUDY OF THE IRT_{DBS} LEVELS IN CAUCASIAN (MAJORITY) AND GYPSY (MINORITY)

METHOD

THE NUMBER AND ETHNICITY IN THE CF STUDY 1st March – 31th May 2010



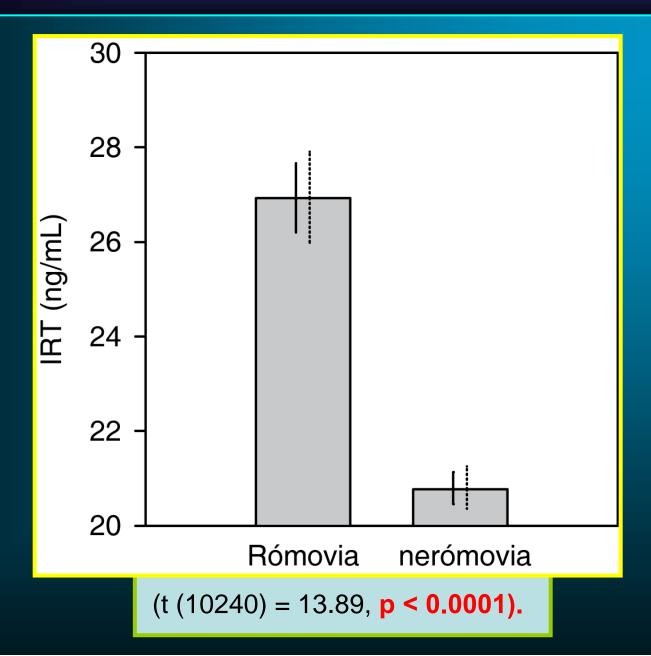
NATALITY RATE IN GYPSY POPULATION IS HIGHER THAN IN CAUCASIAN POPULATION

Mean Values and Intervals of the Confidence of IRT1 in Caucasian and Gypsy Newborns

	No. Newborns	Mean value	95% confidence interval		99% confidence interval	
Gypies	1500	26,92	26,20	27,66	25,98	27,90
Caucas.	8742	20,77	20,45	21,13	20,36	21,25

MEAN VALUES OF IRT1 ARE OF 23% HIGHER IN GYPSIES THAN IN CAUCASIANS

MEAN VALUES OF IRT1 IN CAUCASIANS AND GYPSIES Boostrap Mean Intervals of Confidence 95%= Solid Line, 99%= Dashed Line.



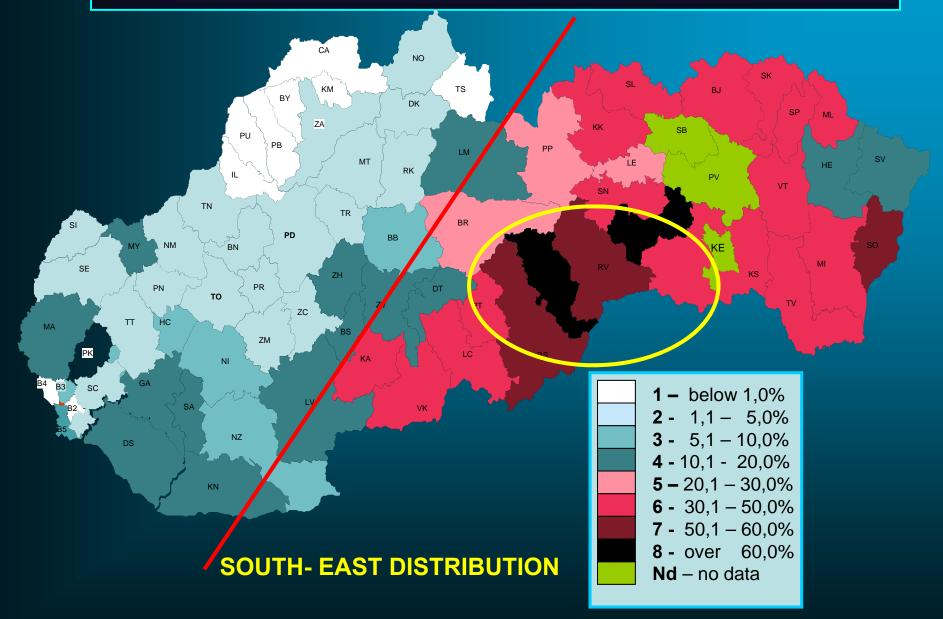
FIRST CONCLUSIONS & TASKS

1./ TO ADJUST THE CUT- OFF LIMIT OF IRT1 AND IRT2 (ng/mL) IN GYPSY NEWBORNS

	CAUCASIAN	GYPSY
IRT1	72	84
IRT2	60	72

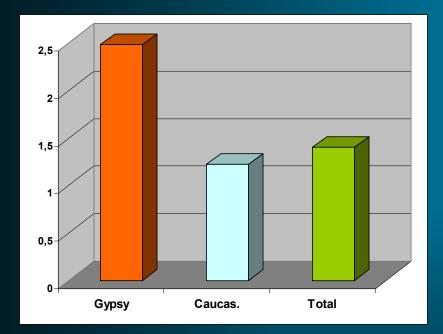
- 2./ REGULAR LABELING OF THE ROMAN ETHNICITY IN DBS SAMPLE - "R"
- 3./ FOLLOW-UP OF THE GEOGRAPHIC DISTRIBUTION OF THE GYPSY NEWBORN POPULATION – FOR PLANNING OF THE " BURDEN OF HLTH SERVICE"
- 4./ CONTINUOUS EVALUATION OF THE INCIDENCE OF CF IN GYPSY POPULATION

THE DISTRIBUTION OF THE GYPSY NATALITY IN SLOVAKIA Percentage of Gypsy Newborns from Total Liveborn Infants - 2009



EVALUATION OF THE CF RECALL- RATE (RR) AFTER CHANGE OF GYPSY'S CUT-OFF LIMIT

1st March 2010 – 29th February 2011



Ethnicity	Total	RR
Gypsy	8428	209
Caucas.	51159	626
Total	59587	835

EVEN AFTER IMPROVING THE CUT- OFF LEVEL, GYPSY'S RR REMAINED TWOFOLD TO CAUCASIAN'S ONE

DETAILED RESULTS OF CYSTIC FIBROSIS SCREENING 2009 - 2012 YEARS

PARAMETER

VALUE / PERCENTAGE

NUMBER OF SCREEN. NEWBORNS OF THEM GYPSIES (SINCE 2010) RR CAUCASIAN RR GYPSY	219 784 21 115 / 9,6% 0,58% 0,63%
NUMBER OF CONFIRMED CF	32
(ONLY CAUCASIANS)	
INCIDENCE OF CF	1:6 868
MEAN IRT1 CF	333,91 ng/mL
MEAN IRT2 CF	143,30 ng/mL
MEAN SWEAT CI ⁻ CF	94,47 mmol/L
GENOTYPE ΔF508del hom/ het/ other	13 / 12 / 6
	19.12 Day a b

MEAN TIME OF DEF. DIAGNOSIS

19,13 Day a.b.

CONCLUSIONS

SLOVAK GYPSIES HAVE AN ELEVATED IRT LEVEL IN NBS, BUT CYSTIC FIBROSIS IS EXTREMLY RARE.

ELEVATED IRT LEVELS HAS BEEN DESCRIBED IN AFRO - AMERICAN INFANTS IN USA AND IN FRANCE IMMIGRANTS FROM NORTH AFRICA


ALTHOUGH A LOT OF STUDIES HAVE BEEN CONCERNING TO ETHNIC DIFFERENCES OF GENETIC MARKERS OF THE CF, WE HAVE FOUND NO STUDY PRESENTING THE ELEVATED IRT LEVEL IN GYPSY NEWBORNS

IN CONTRAST THIS, NO CASE OF ROMAN CF HAS BEEN DETECTED DURING NEWBORN CF SCREENING IN SLOVAKIA SINCE 2009. ONLY TWO CASES OF GYPSY CF ARE REGISTERED IN THE SLOVAK CF REGISTER (MORE THAN 30 YEARS OF EXISTENCE).

WE SEEN THIS FINDING AS A CONTRIBUTION TO THE KNOWLEDGE OF SPECTRUM OF THE GENETIC CHARACTERISTICS OF SLOVAK GYPSY POPULATION

Tatra Mountains – Nízke Tatry – Chopok – Slovakia nature





THANKS FOR YOUR KIND ATTENTION